



# **ENVIRONMENTAL PRODUCT DECLARATION**

IN ACCORDANCE WITH EN 15804+A2 & ISO 14025 / ISO 21930

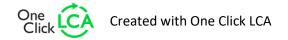
VCCL70240-12/2 Melbye As



### **EPD HUB, HUB-3395**

Publishing date 1 June 2025, last updated on 1 June 2025, valid until 1 June 2030.

Life Cycle Assessment study has been performed in accordance with the requirements of EN 15804, EPD Hub PCR version 1.2 (24 Mar 2025) and JRC characterization factors EF 3.1.







# **GENERAL INFORMATION**

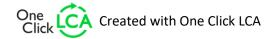
#### **MANUFACTURER**

MANUFACTURER	
Manufacturer	Melbye As
Address	Prost Stabels Vei 22, 2019 Skedsmokorset, Norway
Contact details	kontakt@melbye.no
Website	https://melbye.no
EPD STANDARDS, SCOPE	AND VERIFICATION
Program operator	EPD Hub, hub@epdhub.com
Reference standard	EN 15804+A2:2019 and ISO 14025
PCR	EPD Hub Core PCR Version 1.1, 5 Dec 2023
Sector	Electrical product
Category of EPD	Third party verified EPD
Parent EPD number	-
Scope of the EPD	Cradle to gate with options, A4-A5, B6, and modules C1-C4, D
EPD author	Aditya Dharmendra Nishad
EPD verification	Independent verification of this EPD and data, according to ISO 14025:  ☐ Internal verification ☑ External verification
EPD verifier	Magaly González Vázquez, as an authorized verifier acting for EPD Hub Limited

This EPD is intended for business-to-business and/or business-to-consumer communication. The manufacturer has the sole ownership, liability, and responsibility for the EPD. EPDs within the same product category but from different programs may not be comparable. EPDs of construction products may not be comparable if they do not comply with EN 15804 and if they are not compared in a building context.

#### **PRODUCT**

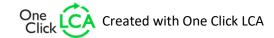
Product name	VCCL70240-12/2
Additional labels	See appendix
Product reference	VCCl2595-12/1, VCCL70240-12/2, VCCL185400-16/3, VCCL300630-16/3,
Place(s) of raw material origin	China
Place of production	Binhai Industrial Zone Qidong, Jiangsu, Nantong, China
Place(s) of installation and use	-
Period for data	1st January 2023 to 31st December 2023
Averaging in EPD	No grouping
Variation in GWP-fossil for A1-A3 (%)	-
GTIN (Global Trade Item Number)	-
NOBB (Norwegian Building Product Database)	-
A1-A3 Specific data (%)	0





### **ENVIRONMENTAL DATA SUMMARY**

Declared unit	1 unit
Declared unit mass	0.2513 kg
GWP-fossil, A1-A3 (kgCO <sub>2</sub> e)	5.13E-01
GWP-total, A1-A3 (kgCO₂e)	4.39E-01
Secondary material, inputs (%)	2.05
Secondary material, outputs (%)	90.3
Total energy use, A1-A3 (kWh)	2.17
Net freshwater use, A1-A3 (m³)	0.01



3



# PRODUCT AND MANUFACTURER

#### **ABOUT THE MANUFACTURER**

Melbye As is one of Norway's oldest family-owned companies, with a history dating all the way back to 1907. We have a proud tradition of technical innovation and trade, and today, we are a leading provider of forward-thinking products and system solutions for critical infrastructure. We have expertise within transmission and utilities, fiber, ducts and chambers and safety.

We serve customers throughout the Nordic region and the United Kingdom, engage with stakeholders across Europe, and collaborate with around 200 partners and suppliers.

While our headquarters are located just outside Oslo, Norway, we also have offices at multiple locations in Norway, Sweden, and the United Kingdom, as well as representatives in Finland, India and China. Together, we are more than 120 co-workers who share the company's core values: Innovation, teamwork, and professionalism.

With advanced expertise spread across our core areas and a dedication to long-term operation and future-oriented development, we stand at the forefront of addressing future challenges. We take pride in contributing to the development of critical infrastructure that will shape tomorrow's society.

#### PRODUCT DESCRIPTION

The VCCL70240-12/2 bimetal mechanical lug is designed for reliable electrical connections in low- and medium-voltage systems up to 36 kV. It enables secure, solder-free and weld-free termination between aluminum conductors and copper terminals. The lug is constructed from high-quality aluminum and copper to ensure optimal conductivity and corrosion resistance. It supports conductor, features a dual-bolt design with 12 mm bolt holes, and complies with IEC 61238-1.

#### **Materials and Composition**

The mechanical lugs included in this EPD are manufactured using a bi-metal composition of aluminum and copper, joined through friction welding. This combination ensures excellent conductivity, mechanical strength. The aluminum body offers lightweight durability, while the copper palm provides superior contact performance.

#### **Product Range Covered**

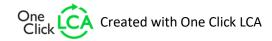
This EPD also covers a range of similar bimetal mechanical lugs produced using the same materials and manufacturing processes, the EPD includes additional product variants within the same family.

This EPD applies to the following mechanical lug models VCCL2595-12/1, VCCL70240-12/2, VCCL185400-16/3, VCCL300630-16/3,

In the annex to this EPD, a scaling table is provided to reflect the GWP impacts for the range of products produced in the same plant.

Further information can be found at: https://melbye.no

4



### PRODUCT RAW MATERIAL MAIN COMPOSITION

Raw material category	Amount, mass %	Material origin
Metals	100	China
Minerals	-	-
Fossil materials	-	-
Bio-based materials	-	-

#### **BIOGENIC CARBON CONTENT**

Product's biogenic carbon content at the factory gate

Biogenic carbon content in product, kg C	-
Biogenic carbon content in packaging, kg C	0.01909

### **FUNCTIONAL UNIT AND SERVICE LIFE**

Declared unit	1 unit
Mass per declared unit	0.2513 kg
Functional unit	-
Reference service life	30 Years

### **SUBSTANCES, REACH - VERY HIGH CONCERN**

The product does not contain any REACH SVHC substances in amounts greater than 0.1% (1000 ppm).



# PRODUCT LIFE-CYCLE

#### SYSTEM BOUNDARY

This EPD covers the life-cycle modules listed in the following table.

Pro	duct st	tage		mbly ige			U	se sta	ge			Ei	nd of l	ife stag	ge		he n ies						
<b>A1</b>	A2	А3	A4	A5	B1	B2	В3	В4	В5	В6	В7	<b>C1</b>	C2	СЗ	C4	C4 D							
×	×	×	×	×	MND	MND	MND	MND	MND	×	MND	×	×	×	×								
Raw materials	Transport	Manufacturing	Transport	Assembly	Use	Maintenance	Repair	Replacement	Refurbishment	Operational energy use	Operational water use	Deconstruction/ demolition	Transport	Waste processing	Disposal	Reuse	Recovery	Recycling					

Modules not declared = MND. Modules not relevant = MNR

### **MANUFACTURING AND PACKAGING (A1-A3)**

The environmental impacts considered for the product stage cover the manufacturing of raw materials used in the production as well as packaging materials and other ancillary materials. Also, fuels used by machines, and handling of waste formed in the production processes at the manufacturing facilities are included in this stage. The study also considers the material losses occurring during the manufacturing processes as well as losses during electricity transmission.

A market-based approach is used in modelling the electricity mix utilized in the factory.

Manufacturing waste (machining chips is removed) percentage is different for each product, in this case it is 19.69% for copper parts and 26.84% for Aluminum parts

All the manufacturing process are done inhouse, the facility uses a mix of renewable and conventional energy sources.

Cable Lugs are packed in corrugated boxes which are mounted on a pallet, both the pallet and box is outsourced.

Manufacturing waste – generated waste is collected and sent for recycling & land filling using truck, 250 km and 50 Km is considered respectively.

The use of green energy in manufacturing is demonstrated through contractual instruments (GOs, RECs, etc.), and its use is ensured throughout the validity period of this EPD.

### **TRANSPORT AND INSTALLATION (A4-A5)**

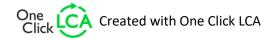
Transportation impacts occurred from final products delivery to construction site (A4) cover fuel direct exhaust emissions, environmental impacts of fuel production, as well as related infrastructure emissions.

A4 – Transportation to Construction Site

6

The transportation impacts from the final product delivery to the construction site (A4) include direct fuel combustion emissions, environmental impacts from fuel production, and associated infrastructure emissions.

Cable lugs are primarily used in Norway and Sweden. Accordingly, the shipping distance, including the distance from the port to the customer, is an average of 100 km.





#### A5 - Installation Phase

There is no material loss during installation, as the lugs are made of metal, which is highly durable and not prone to breakage or physical damage.

The lugs are directly installed onto the wire, eliminating the need for additional installation materials.

Installation is performed manually; however, an energy consumption of  $0.01 \, \text{kWh/kg}$  has been considered as a standard assumption for installation energy use.

#### A5 - End-of-Life Waste Management

The average transportation distance to the recycling facility is assumed to be 50 km, carried out by a lorry (>32 metric tons, EURO 5 standard).

Wooden packaging (untreated wooden wheel): The wood is incinerated, with energy and heat recovery benefits accounted for as per the EU wood packaging scenario.

#### **PRODUCT USE AND MAINTENANCE (B1-B7)**

This is not in scope of this EPD

The Reference Service Life (RSL) of 30 years is based on the expected durability and performance of the cable connector under typical operating conditions. This assumption considers the material properties, resistance to environmental factors, and the manufacturer's experience with similar products in electrical applications. The RSL applies when the product is installed and used as intended, without excessive mechanical stress or exposure to extreme conditions.

### B6 – Operational Energy Use

The mechanical lug is a passive component used in electrical and industrial applications to provide secure, solder-free connections. As a non-powered, static component, the mechanical lug does not consume any energy during its operational phase. Therefore, no electricity or fuel is used throughout its service life.

Although B6 is included in the scope to comply with the requirements of EN 15804 and the program operator's General Program Instructions (GPI) for electrical products, the operational energy use is 0 kWh per declared unit (1 unit of mechanical lug over a 30-year Reference Service Life). As a result, there are no environmental impacts attributed to this stage, and all B6 impact indicators are reported as zero.

Air, soil, and water impacts during the use phase have not been studied.

### PRODUCT END OF LIFE (C1-C4, D)

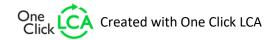
The product is manually removed, with an assumed energy consumption of 0.01 kWh/kg for demolition. Cable lugs are mainly used in Norway and Sweden are transported to recycling or landfill via lorries (16–32 metric tons, Euro 6) over an average distance of 250 km and 50km respectively.

metal components are primarily sent for recycling, with a small percentage landfilled. All recycled metal is processed in Europe mainly, Norway and Sweden.

D – Wooden Packaging

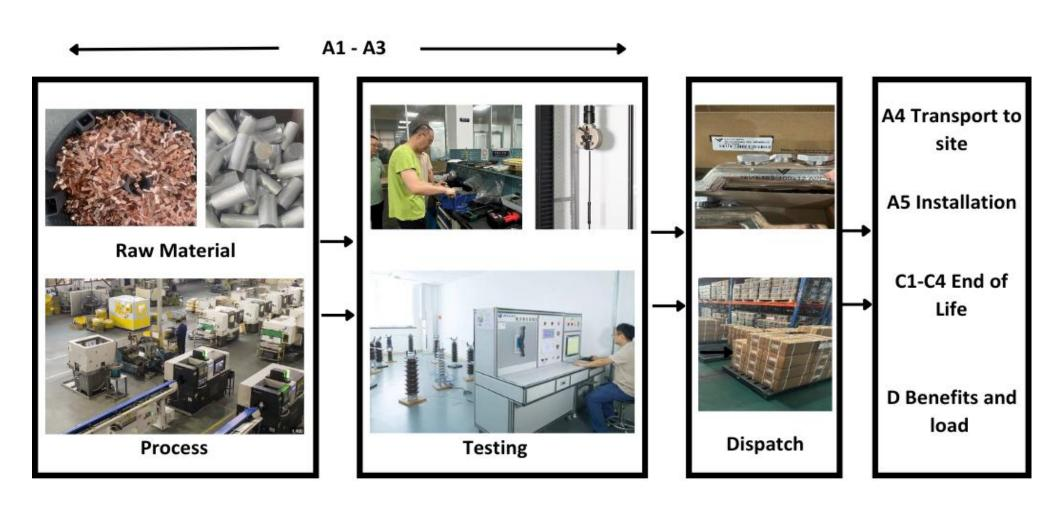
7

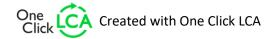
Untreated woods are incinerated, with energy and heat recovery accounted for as per the EU Wood Packaging scenario.





# **MANUFACTURING PROCESS**







## LIFE-CYCLE ASSESSMENT

#### **CUT-OFF CRITERIA**

The study does not exclude any modules or processes which are stated mandatory in the reference standard and the applied PCR. The study does not exclude any hazardous materials or substances. The study includes all major raw material and energy consumption. All inputs and outputs of the unit processes, for which data is available for, are included in the calculation. There is no neglected unit process more than 1% of total mass or energy flows. The module specific total neglected input and output flows also do not exceed 5% of energy usage or mass.

The production of capital equipment, construction activities, and infrastructure, maintenance and operation of capital equipment, personnel-related activities, energy and water use related to company management and sales activities are excluded.

#### **VALIDATION OF DATA**

Data collection for production, transport, and packaging was conducted using time and site-specific information, as defined in the general information section on page 1 and 2. Upstream process calculations rely on generic data as defined in the Bibliography section. Manufacturer-provided specific and generic data were used for the product's manufacturing stage. The analysis was performed in One Click LCA EPD Generator, with the 'Cut-Off, EN 15804+A2' allocation method, and characterization factors according to EN 15804:2012+A2:2019/AC:2021 and JRC EF 3.1.

#### **ALLOCATION, ESTIMATES AND ASSUMPTIONS**

Allocation is required if some material, energy, and waste data cannot be measured separately for the product under investigation. All allocations are done as per the reference standards and the applied PCR. In this study, allocation has been done in the following ways:

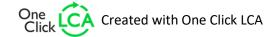
Data type	Allocation
Raw materials	No allocation
Packaging material	Allocated by mass or volume
Ancillary materials	Allocated by mass or volume
Manufacturing energy and waste	Allocated by mass or volume

#### PRODUCT & MANUFACTURING SITES GROUPING

9

Type of grouping	No grouping
Grouping method	Not applicable
Variation in GWP-fossil for A1-A3, %	-


This EPD is product and factory specific and does not contain average calculations.





### LCA SOFTWARE AND BIBLIOGRAPHY

This EPD has been created using One Click LCA EPD Generator. The LCA and EPD have been prepared according to the reference standards and ISO 14040/14044. The EPD Generator uses Ecoinvent v3.10.1 and One Click LCA databases as sources of environmental data. Allocation used in Ecoinvent 3.10.1 environmental data sources follow the methodology 'allocation, Cutoff, EN 15804+A2'.



10





# **ENVIRONMENTAL IMPACT DATA**

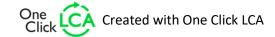
The estimated impact results are only relative statements which do not indicate the end points of the impact categories, exceeding threshold values, safety margins or risks.

### CORE ENVIRONMENTAL IMPACT INDICATORS - EN 15804+A2, PEF

Impact category	Unit	A1	A2	A3	A1-A3	A4	A5	B1	B2	В3	B4	B5	В6	B7	C1	C2	С3	C4	D
GWP – total <sup>1)</sup>	kg CO₂e	2.41E-01	1.94E-02	1.79E-01	4.39E-01	5.83E-01	7.59E-02	MND	MND	MND	MND	MND	0.00E+00	MND	9.06E-04	6.51E-03	6.24E-03	3.95E-04	0.00E+00
GWP – fossil	kg CO₂e	2.41E-01	1.94E-02	2.53E-01	5.13E-01	5.82E-01	1.70E-03	MND	MND	MND	MND	MND	0.00E+00	MND	9.06E-04	6.51E-03	6.23E-03	3.94E-04	0.00E+00
GWP – biogenic	kg CO <sub>2</sub> e	0.00E+00	0.00E+00	-7.42E-02	-7.42E-02	0.00E+00	7.42E-02	MND	MND	MND	MND	MND	0.00E+00	MND	0.00E+00	0.00E+00	0.00E+00	0.00E+00	0.00E+00
GWP – LULUC	kg CO₂e	3.20E-04	8.68E-06	2.65E-04	5.93E-04	2.06E-04	6.62E-07	MND	MND	MND	MND	MND	0.00E+00	MND	9.28E-08	2.91E-06	7.33E-06	5.18E-07	0.00E+00
Ozone depletion pot.	kg CFC-11e	2.41E-09	2.87E-10	3.52E-09	6.22E-09	1.16E-08	2.28E-11	MND	MND	MND	MND	MND	0.00E+00	MND	1.39E-11	9.57E-11	6.70E-11	7.62E-12	0.00E+00
Acidification potential	mol H⁺e	5.97E-03	6.62E-05	2.27E-03	8.31E-03	1.82E-03	1.16E-05	MND	MND	MND	MND	MND	0.00E+00	MND	8.18E-06	2.22E-05	6.67E-05	2.33E-06	0.00E+00
EP-freshwater <sup>2)</sup>	kg Pe	2.51E-03	1.51E-06	1.28E-04	2.63E-03	3.87E-05	2.09E-07	MND	MND	MND	MND	MND	0.00E+00	MND	2.62E-08	5.07E-07	3.37E-06	5.87E-08	0.00E+00
EP-marine	kg Ne	1.12E-03	2.17E-05	3.52E-04	1.50E-03	6.14E-04	8.83E-06	MND	MND	MND	MND	MND	0.00E+00	MND	3.79E-06	7.27E-06	1.48E-05	9.83E-07	0.00E+00
EP-terrestrial	mol Ne	1.60E-02	2.37E-04	3.62E-03	1.98E-02	6.68E-03	5.30E-05	MND	MND	MND	MND	MND	0.00E+00	MND	4.15E-05	7.91E-05	1.67E-04	8.91E-06	0.00E+00
POCP ("smog") <sup>3</sup> )	kg NMVOCe	3.38E-03	9.75E-05	9.85E-04	4.46E-03	2.85E-03	1.66E-05	MND	MND	MND	MND	MND	0.00E+00	MND	1.24E-05	3.25E-05	4.92E-05	2.85E-06	0.00E+00
ADP-minerals & metals <sup>4</sup> )	kg Sbe	7.40E-05	5.41E-08	8.28E-06	8.23E-05	1.90E-06	4.92E-09	MND	MND	MND	MND	MND	0.00E+00	MND	3.25E-10	1.84E-08	3.67E-07	1.01E-09	0.00E+00
ADP-fossil resources	MJ	2.93E+00	2.82E-01	2.86E+00	6.07E+00	8.18E+00	1.98E-02	MND	MND	MND	MND	MND	0.00E+00	MND	1.18E-02	9.42E-02	7.35E-02	6.96E-03	0.00E+00
Water use <sup>5)</sup>	m³e depr.	9.80E-02	1.39E-03	1.30E-01	2.29E-01	4.02E-02	2.46E-04	MND	MND	MND	MND	MND	0.00E+00	MND	2.96E-05	4.63E-04	1.16E-03	1.48E-04	0.00E+00

1) GWP = Global Warming Potential; 2) EP = Eutrophication potential. Required characterisation method and data are in kg P-eq. Multiply by 3,07 to get PO4e; 3) POCP = Photochemical ozone formation; 4) ADP = Abiotic depletion potential; 5) EN 15804+A2 disclaimer for Abiotic depletion and Water use and optional indicators except Particulate matter and Ionizing radiation, human health. The results of these environmental impact indicators shall be used with care as the uncertainties on these results are high or as there is limited experience with the indicator.

11





### ADDITIONAL (OPTIONAL) ENVIRONMENTAL IMPACT INDICATORS – EN 15804+A2, PEF

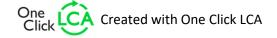
Impact category	Unit	A1	A2	A3	A1-A3	A4	A5	B1	B2	В3	B4	B5	В6	B7	C1	C2	С3	C4	D
Particulate matter	Incidence	3.80E-08	1.94E-09	6.60E-09	4.65E-08	4.58E-08	2.81E-10	MND	MND	MND	MND	MND	0.00E+00	MND	2.32E-10	6.41E-10	9.30E-10	4.40E-11	0.00E+00
Ionizing radiation <sup>6)</sup>	kBq 11235e	1.69E-02	2.45E-04	1.61E-02	3.33E-02	1.04E-02	4.94E-05	MND	MND	MND	MND	MND	0.00E+00	MND	5.25E-06	8.16E-05	2.64E-04	1.36E-05	0.00E+00
Ecotoxicity (freshwater)	CTUe	3.07E+01	3.98E-02	4.11E+00	3.48E+01	1.07E+00	2.23E-02	MND	MND	MND	MND	MND	0.00E+00	MND	6.52E-04	1.34E-02	4.27E-02	2.47E+00	0.00E+00
Human toxicity, cancer	CTUh	4.04E-10	3.20E-12	1.08E-10	5.16E-10	9.92E-11	6.29E-13	MND	MND	MND	MND	MND	0.00E+00	MND	9.31E-14	1.08E-12	4.99E-12	2.71E-13	0.00E+00
Human tox. non-cancer	CTUh	3.14E-08	1.82E-10	3.69E-09	3.52E-08	5.14E-09	3.01E-11	MND	MND	MND	MND	MND	0.00E+00	MND	1.47E-12	6.09E-11	3.19E-10	5.67E-11	0.00E+00
SQP <sup>7)</sup>	-	3.57E+00	2.84E-01	4.41E+00	8.26E+00	4.89E+00	7.08E-03	MND	MND	MND	MND	MND	0.00E+00	MND	8.30E-04	9.19E-02	1.39E-01	1.11E-02	0.00E+00

6) EN 15804+A2 disclaimer for lonizing radiation, human health. This impact category deals mainly with the eventual impact of low-dose ionizing radiation on human health of the nuclear fuel cycle. It does not consider effects due to possible nuclear accidents, occupational exposure nor due to radioactive waste disposal in underground facilities. Potential ionizing radiation from the soil, from radon and from some construction materials is also not measured by this indicator; 7) SQP = Land use related impacts/soil quality.

### **USE OF NATURAL RESOURCES**

Impact category	Unit	A1	A2	А3	A1-A3	A4	A5	B1	B2	В3	B4	B5	В6	В7	C1	C2	C3	C4	D
Renew. PER as energy <sup>8)</sup>	MJ	8.06E-01	3.86E-03	9.15E-01	1.72E+00	1.41E-01	-3.48E-01	MND	MND	MND	MND	MND	0.00E+00	MND	7.50E-05	1.29E-03	1.14E-02	1.97E-04	0.00E+00
Renew. PER as material	MJ	0.00E+00	0.00E+00	4.78E-01	4.78E-01	0.00E+00	-4.78E-01	MND	MND	MND	MND	MND	0.00E+00	MND	0.00E+00	0.00E+00	0.00E+00	0.00E+00	0.00E+00
Total use of renew. PER	MJ	8.06E-01	3.86E-03	1.39E+00	2.20E+00	1.41E-01	-8.26E-01	MND	MND	MND	MND	MND	0.00E+00	MND	7.50E-05	1.29E-03	1.14E-02	1.97E-04	0.00E+00
Non-re. PER as energy	MJ	2.93E+00	2.82E-01	2.87E+00	6.08E+00	8.18E+00	1.98E-02	MND	MND	MND	MND	MND	0.00E+00	MND	1.18E-02	9.42E-02	7.35E-02	6.97E-03	0.00E+00
Non-re. PER as material	MJ	0.00E+00	0.00E+00	2.83E-03	2.83E-03	0.00E+00	-2.83E-03	MND	MND	MND	MND	MND	0.00E+00	MND	0.00E+00	0.00E+00	0.00E+00	0.00E+00	0.00E+00
Total use of non-re. PER	MJ	2.93E+00	2.82E-01	2.87E+00	6.08E+00	8.18E+00	1.70E-02	MND	MND	MND	MND	MND	0.00E+00	MND	1.18E-02	9.42E-02	7.35E-02	6.97E-03	0.00E+00
Secondary materials	kg	5.16E-03	1.20E-04	9.83E-02	1.04E-01	3.75E-03	1.61E-05	MND	MND	MND	MND	MND	0.00E+00	MND	4.92E-06	4.03E-05	8.52E-05	2.63E-06	0.00E+00
Renew. secondary fuels	MJ	1.09E-04	1.52E-06	2.04E-04	3.14E-04	4.73E-05	8.16E-08	MND	MND	MND	MND	MND	0.00E+00	MND	1.29E-08	5.12E-07	3.87E-06	3.82E-08	0.00E+00
Non-ren. secondary fuels	МЈ	0.00E+00	0.00E+00	0.00E+00	0.00E+00	0.00E+00	0.00E+00	MND	MND	MND	MND	MND	0.00E+00	MND	0.00E+00	0.00E+00	0.00E+00	0.00E+00	0.00E+00
Use of net fresh water	m³	2.69E-03	4.16E-05	3.34E-03	6.08E-03	1.10E-03	-7.84E-06	MND	MND	MND	MND	MND	0.00E+00	MND	7.83E-07	1.38E-05	3.21E-05	-5.24E-05	0.00E+00

8) PER = Primary energy resources.







### **END OF LIFE – WASTE**

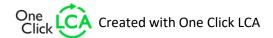
Impact category	Unit	A1	A2	А3	A1-A3	A4	A5	B1	B2	В3	B4	B5	В6	В7	C1	C2	С3	C4	D
Hazardous waste	kg	4.53E-02	4.77E-04	1.87E-02	6.45E-02	1.17E-02	1.25E-04	MND	MND	MND	MND	MND	0.00E+00	MND	1.32E-05	1.60E-04	5.74E-04	4.65E-05	0.00E+00
Non-hazardous waste	kg	1.35E+00	8.83E-03	2.13E+00	3.49E+00	2.48E-01	2.08E-02	MND	MND	MND	MND	MND	0.00E+00	MND	1.80E-04	2.96E-03	1.61E-02	7.66E-02	0.00E+00
Radioactive waste	kg	4.20E-06	6.01E-08	5.71E-06	9.97E-06	2.59E-06	1.25E-08	MND	MND	MND	MND	MND	0.00E+00	MND	1.29E-09	2.00E-08	6.50E-08	3.33E-09	0.00E+00

### **END OF LIFE – OUTPUT FLOWS**

Impact category	Unit	A1	A2	A3	A1-A3	A4	A5	B1	B2	В3	B4	B5	В6	В7	C1	C2	C3	C4	D
Components for re-use	kg	0.00E+00	0.00E+00	0.00E+00	0.00E+00	0.00E+00	0.00E+00	MND	MND	MND	MND	MND	0.00E+00	MND	0.00E+00	0.00E+00	0.00E+00	0.00E+00	0.00E+00
Materials for recycling	kg	0.00E+00	0.00E+00	1.60E+00	1.60E+00	0.00E+00	1.63E-02	MND	MND	MND	MND	MND	0.00E+00	MND	0.00E+00	0.00E+00	2.29E-01	0.00E+00	0.00E+00
Materials for energy rec	kg	0.00E+00	0.00E+00	0.00E+00	0.00E+00	0.00E+00	0.00E+00	MND	MND	MND	MND	MND	0.00E+00	MND	0.00E+00	0.00E+00	0.00E+00	0.00E+00	0.00E+00
Exported energy	MJ	0.00E+00	0.00E+00	0.00E+00	0.00E+00	0.00E+00	1.34E-02	MND	MND	MND	MND	MND	0.00E+00	MND	0.00E+00	0.00E+00	0.00E+00	0.00E+00	0.00E+00
Exported energy – Electricity	MJ	0.00E+00	0.00E+00	0.00E+00	0.00E+00	0.00E+00	6.60E-03	MND	MND	MND	MND	MND	0.00E+00	MND	0.00E+00	0.00E+00	0.00E+00	0.00E+00	0.00E+00
Exported energy – Heat	MJ	0.00E+00	0.00E+00	0.00E+00	0.00E+00	0.00E+00	6.80E-03	MND	MND	MND	MND	MND	0.00E+00	MND	0.00E+00	0.00E+00	0.00E+00	0.00E+00	0.00E+00

## ENVIRONMENTAL IMPACTS – EN 15804+A1, CML / ISO 21930

Impact category	Unit	A1	A2	A3	A1-A3	A4	A5	B1	B2	В3	B4	B5	В6	B7	C1	C2	С3	C4	D
Global Warming Pot.	kg CO₂e	2.44E-01	1.93E-02	2.53E-01	5.16E-01	5.79E-01	3.58E-03	MND	MND	MND	MND	MND	0.00E+00	MND	9.01E-04	6.47E-03	6.22E-03	3.92E-04	0.00E+00
Ozone depletion Pot.	kg CFC-11e	2.05E-09	2.29E-10	3.19E-09	5.46E-09	9.21E-09	1.82E-11	MND	MND	MND	MND	MND	0.00E+00	MND	1.10E-11	7.64E-11	5.55E-11	6.11E-12	0.00E+00
Acidification	kg SO₂e	4.58E-03	5.05E-05	1.96E-03	6.59E-03	1.38E-03	8.33E-06	MND	MND	MND	MND	MND	0.00E+00	MND	5.75E-06	1.69E-05	5.36E-05	1.73E-06	0.00E+00
Eutrophication	kg PO <sub>4</sub> ³e	9.53E-04	1.23E-05	5.11E-04	1.48E-03	3.52E-04	4.53E-06	MND	MND	MND	MND	MND	0.00E+00	MND	1.34E-06	4.12E-06	7.63E-06	1.10E-06	0.00E+00
POCP ("smog")	kg C <sub>2</sub> H <sub>4</sub> e	2.15E-04	4.50E-06	7.75E-05	2.98E-04	1.32E-04	1.09E-06	MND	MND	MND	MND	MND	0.00E+00	MND	4.31E-07	1.51E-06	3.17E-06	1.34E-07	0.00E+00
ADP-elements	kg Sbe	7.38E-05	5.28E-08	8.26E-06	8.21E-05	1.86E-06	4.81E-09	MND	MND	MND	MND	MND	0.00E+00	MND	3.16E-10	1.80E-08	3.66E-07	9.82E-10	0.00E+00
ADP-fossil	MJ	2.66E+00	2.78E-01	2.78E+00	5.72E+00	8.01E+00	1.89E-02	MND	MND	MND	MND	MND	0.00E+00	MND	1.18E-02	9.29E-02	6.94E-02	6.75E-03	0.00E+00



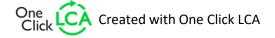


### **ENVIRONMENTAL IMPACTS – GWP-GHG - THE INTERNATIONAL EPD SYSTEM**

Impact category	Unit	A1	A2	А3	A1-A3	A4	A5	B1	B2	В3	B4	B5	В6	В7	C1	C2	С3	C4	D
GWP-GHG <sup>9)</sup>	kg CO₂e	2.41E-01	1.94E-02	2.53E-01	5.13E-01	5.83E-01	1.70E-03	MND	MND	MND	MND	MND	0.00E+00	MND	9.06E-04	6.51E-03	6.24E-03	3.95E-04	0.00E+00

<sup>9)</sup> This indicator includes all greenhouse gases excluding biogenic carbon dioxide uptake and emissions and biogenic carbon stored in the product as defined by IPCC AR 5 (IPCC 2013). In addition, the characterisation factors for the flows - CH4 fossil, CH4 biogenic and Dinitrogen monoxide - were updated in line with the guidance of IES PCR 1.2.5 Annex 1. This indicator is identical to the GWP-total of EN 15804:2012+A2:2019 except that the characterization factor for biogenic CO2 is set to zero.

14



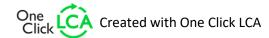


# **SCALING TABLE FOR DIFFERENT TYPES OF Mechanical cable lugs:**

This EPD covers the following listed Mechanical cable Lugs:

Sr no.	Mechanical Cable Lugs description	Weight (Kg)	GWP-total, (kgCO2e)	GWP-fossil, (kgCO2e)
1	VCCl2595-12/1	0.0766	0.47	0.47
2	VCCL70240-12/2	0.2513	1.11	1.11
3	VCCL185400-16/3	0.7127	5.88	5.87
4	VCCL300630-16/3	1.037	6.87	6.86

15





И Е I В Y Е

### **SCENARIO DOCUMENTATION**

### Manufacturing energy scenario documentation

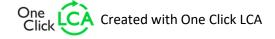
Scenario parameter	Value
Electricity data source and quality	Electricity, China, 2021 (One Click LCA)
Electricity CO2e / kWh	0.82
District heating data source and quality	-
District heating CO2e / kWh	-

## **Transport scenario documentation A4**

Scenario parameter	Value
Fuel and vehicle type. Eg, electric truck, diesel powered truck	Market for transport, freight, lorry 16-32 metric ton, EURO6 (Reference product: transport, freight, lorry 16-32 metric ton, EURO6)
Average transport distance, km	18000
Capacity utilization (including empty return) %	50
Bulk density of transported products	-
Volume capacity utilization factor	1

### **Installation scenario documentation A5**

Scenario information	Value
Ancillary materials for installation (specified by	-
material) / kg or other units as appropriate	
Water use / m³	-
Other resource use / kg	-
Quantitative description of energy type	0.002513
(regional mix) and consumption during the	
installation process / kWh or MJ	
Waste materials on the building site before	-
waste processing, generated by the product's	
installation (specified by type) / kg	
Output materials (specified by type) as result	-
of waste processing at the building site e.g.	
collection for recycling, for energy recovery,	
disposal (specified by route) / kg	
Direct emissions to ambient air, soil and water	-
/ kg	





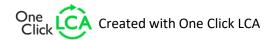
# Use stages scenario documentation - B6-B7 Use of energy and use of water

	<u> </u>
Scenario information	Value
Ancillary materials specified by material / kg	-
or units as appropriate	
Net fresh water consumption / m³	-
Type of energy carrier, e.g., electricity,	Electricity
natural gas, district heating / kWh	
Power output of equipment / kW	0
Characteristic performance, e.g., energy	-
efficiency, emissions, variation of	
performance with capacity utilization, etc. /	
Units as appropriate	
Further assumptions for scenario	-
development, e.g., frequency and period of	
use, number of occupants / Units as	
appropriate	

### End of life scenario documentation

Scenario information	Value
Collection process – kg collected separately	-
Collection process – kg collected with mixed waste	0.2513
Recovery process – kg for re-use	-
Recovery process – kg for recycling	Aluminium 0.22, Copper 0.0093
Recovery process – kg for energy	-
Disposal (total) – kg for final	0.0202

	_
Scenario information	Value
Scenario assumptions e.g. transportation	Transported 250 km (recycling) and 50 km (landfill) by lorry





# THIRD-PARTY VERIFICATION STATEMENT

#### **VERIFICATION PROCESS FOR THIS EPD**

This EPD has been verified in accordance with ISO 14025 by an independent, third-party verifier by reviewing results, documents and compliancy with reference standard, ISO 14025 and ISO 14040/14044, following the process and checklists of the program operator for:

- This Environmental Product Declaration
- The Life-Cycle Assessment used in this EPD
- The digital background data for this EPD

Why does verification transparency matter? <u>Read more online</u>
This EPD has been generated by One Click LCA EPD generator, which has been verified and approved by the EPD Hub.

#### THIRD-PARTY VERIFICATION STATEMENT

I hereby confirm that, following detailed examination, I have not established any relevant deviations by the studied Environmental Product Declaration (EPD), its LCA and project report, in terms of the data collected and used in the LCA calculations, the way the LCA-based calculations have been carried out, the presentation of environmental data in the EPD, and other additional environmental information, as present with respect to the procedural and methodological requirements in ISO 14025:2010 and reference standard.

I confirm that the company-specific data has been examined as regards plausibility and consistency; the declaration owner is responsible for its factual integrity and legal compliance.

I confirm that I have sufficient knowledge and experience of construction products, this specific product category, the construction industry, relevant standards, and the geographical area of the EPD to carry out this verification.

I confirm my independence in my role as verifier; I have not been involved in the execution of the LCA or in the development of the declaration and have no conflicts of interest regarding this verification.

Magaly González Vázquez, as an authorized verifier acting for EPD Hub Limited 01.06.2025



18

